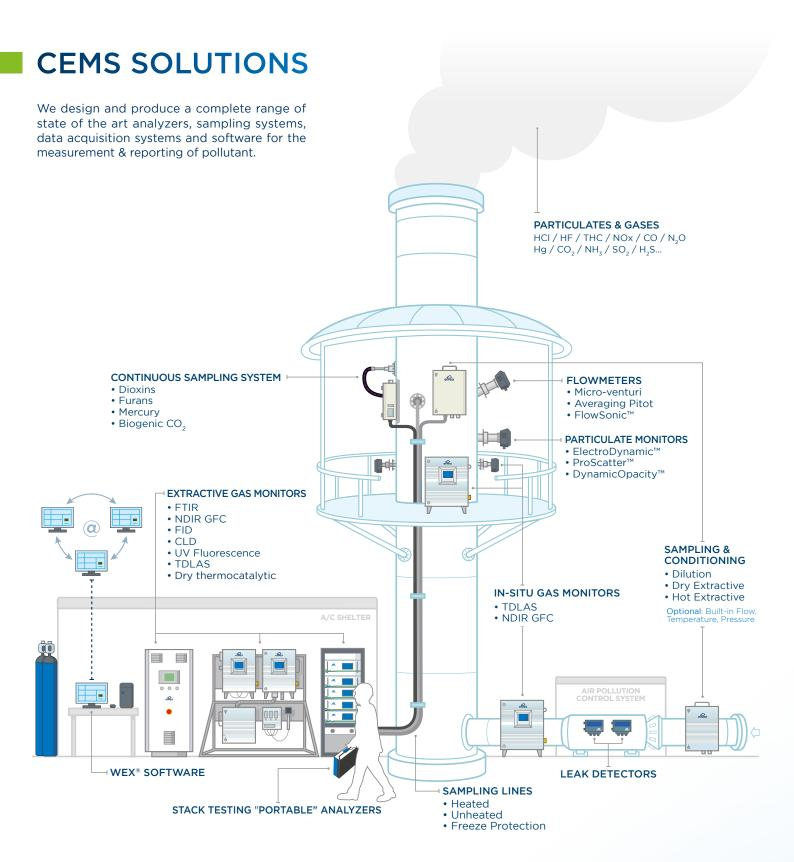


# CATALOGUE



- CEMS Solutions 2
- Sampling Systems 6
- Extractive Analyzers 9 Gas Analyzers Dilution Based CEMS
- Focus on Mercury Monitoring 12
  - In-situ Analyzers 14 Flow Meters Particulate Monitors
  - Continuous Samplers 17
- Acquisition, supervision & reporting 18 Customer Support & Services
  - CEMS Product Overview 23

EN



With decades of industrial experience, our systems are designed and developed as a **complete turnkey solution**. From sample extraction, through analysis, data acquisition and report management, each system is configured to comply to the normative demands and technical constraints of our clients, regardless of the industrial domain:

- Waste-to-energy plants
- Combustion
- Power plants
- Gas turbines
- Biomass
- Glass industry

- Cement plants
- Pulp mills
- DeNOx (SNCR, SCR)
- Boilers & industrial furnaces
- Process control
- Metal, steel, petrochemical, chemical industries...



# OUR SOLUTIONS ADAPT TO YOUR NEEDS



# **CUSTOM DESIGN & ENGINEERING OF YOUR PROJECTS**

We ensure the implementation of proven solutions that comply with regulatory requirements, improve environmental performances, and assist in reducing costs:

- Internationally certified and approved systems for regulatory markets
- Complete engineered solution from 3D drawings to assembly, testing & commissioning
- Established worldwide service and support structure through an exclusive distribution network of trained engineers and sales teams


In order to ensure maximum performance of the monitoring systems, you can also select personalized maintenance contracts, including various levels of QA/QC audits required by regulatory agencies.

Prior to installation, a Factory Acceptance Test (FAT) of the complete system is always carried out in order to ensure optimal implementation. After commissioning and installation, you can rely on our service team for all necessary support you may require:

### PERFORMANCE TESTING

### **ON-SITE TRAINING**

### SPARE PARTS QUICK DELIVERY



Our commitment to your satisfaction goes on beyond on site installation

### TROUBLESHOOTING

# **PRODUCT CERTIFICATIONS & APPROVALS**

We offer a range of state of the art CEMS, tested and certified in order to ensure the highest level of performance and regulatory compliance for your processes.

Emission monitoring regulations vary from country to country, and the measurement technology must be assessed for suitability and in accordance with local requirements and standards. For instance, our solutions are fully compliant with the latest European regulations & standards:





Systems are also in accordance with EPA standards in the USA, as well as being approved and certified by various laboratories and organizations around the world such as:



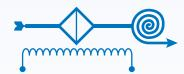
# SAMPLING SYSTEMS

#### DIRECT EXTRACTIVE

A continuous extraction & transportation of the flue gas from the sampling point, performing necessary conditioning to meet analysis requirements, to the analyzer. There are two types of the direct extractive method:

**CD** Cold Dry Extractive (Dry Basis Analysis)

The gas sample is extracted and conditioned before transport, in order to have all moisture and condensible components removed prior to its analysis. Upon arrival to the analyzer, the sample is clean, dry, at ambient temperature & water interference-free.





Hot Wet Extractive (Wet Basis Analysis)

The gas sample is extracted and transferred through heated sampling lines. It is heated above 180°C in order to avoid acid dew points for the analysis process. Upon arrival to the analyzer, the sample is hot and wet.



- Ideal for highly soluble gases; excellent in low concentrations
- Integrated back flush & calibration at sampling point
- Multi-component measurement possible
- Multi-stack with one analysis system possible
- Easy access to maintenance for all analyzers (ground position)

### IS) IN-SITU

This system is designed to continuously measurements & analyses, dust monitoring and/or gas emission, directly in the stack with or without sample extraction. The analyzer is installed at the sampling point. One of the main gas analysis technologies used is Tunable Diode Laser Absorption Spectroscopy (TDLAS).

There are two types of in-situ monitoring:

• Cross-Stack – Analysis over entire stack diameter A light source is sent across the interior diameter of the stack to a detector. The signal passes through the flue gas where it is then absorbed for measurement & analysis.

Probe – In-situ analysis

A probe, containing a part of or an entire measuring cell, is inserted into the stack at a precise point for measurements.

- Direct installation into the process / flue gas
- Fast response time (no measurement delays)
- Suitable for harsh conditions
- Reduced maintenance & operation costs
- No sample conditioning required

#### **(DIL)** DILUTION EXTRACTIVE

The flue gas is extracted, filtered & diluted with clean dry air, by an in-stack dilution probe, before being sent to the analyzer.

This technique lowers the flue gas dew point, keeping the sample temperature under ambient temperature, in order to eliminate all condensation issues (water interferencefree). This also reduces the risk of contamination of the analyzer (low concentrations).

The dilution allows sample measurements in highly corrosive, dirty or high concentration conditions.

The diluted sample is transported in an unheated sample line to the analyzer. This reduces the overall cost of operation of the system.



- Suitable for explosion-proof applications (ATEX area) no electric feed needed for probe & transfer line
- Allows long distance transfer (>150m)
- No chillers required
- Effective for low or high concentrations with IR-GFC (CO/  $CO_2$ ), Chemiluminescence (NOx), UV Fluorescence (SO<sub>2</sub>), FID (THC)...
- Low maintenance sampling solution (continuous use for months without intervention or maintenance)
- Calibration gas injection allows full system calibration check
- Requires dedicated air clean-up panel to ensure clean dilution air

#### A) CONTINUOUS SAMPLING

Known volumes of flue gas are continuously extracted from stacks or ducts through a specific sorbent trap positioned in-stack or out-stack.

The AMESA samplers capture the target compounds within the flue gas. After analysis, it provides an average measurement of the targeted compound over the sampling period.

Sorbent Trap Sampling Systems are ideal for mercury, dioxins, furans & other POP's as well as biogenic carbon sampling.

- Continuous & automated sampling over a defined period
- Cost effective alternative compared to continuous monitors
- Ensures reliable results and at very low concentrations
- Direct in-stack or near stack sample capture
- No calibration or carrier gas required

The dry extractive SEC<sup>™</sup> system dries the gas sample at the sampling point, eliminating the necessity of an expensive heated (180°C) sampling line.

#### SEC<sup>™</sup> BOX

#### Stack Gas Sampling System

The SEC<sup>™</sup> BOX offers a sampling system that uses an exclusive high performance permeation drying technique, designed to meet almost all gas sample conditions. Ideal for highly soluble and corrosive gases.



- Sampling probe equipped with double stage particulate filtration
- Direct span gas injection for a complete system calibration
- Permeation-based drying system avoids loss of highly condensible gases (e.g. HCl, SO<sub>2</sub>,NO<sub>2</sub> and HF)
- Automatic & periodic back-purge functionality for longer maintenance intervals
- Clean & dry sample transferred via unheated line (up to 100m distance) at ambient air temperature
- Large selection of probes available (depending on process conditions: stack diameter, gas temperature, water content, particulate concentration)
- Heated probe with choice of materials & lengths

# Optional built-in temperature & velocity sensors or STACKFLOW 200 flow meter on the same flange

To be used with unheated analyzers such as MIR 9000, MIR 9000CLD

#### HOFI<sup>™</sup> BOX

#### Heated Sampling System

The HOFI<sup>™</sup> BOX offers an exclusive sampling system for heated analyzers. Ideal for corrosive gases.

- Double stage dust filtration
- Span and zero gas injection at sampling point
- Automatic back-flush function
- Sample transfer up to 50 m (clean & wet sample) by 140-180°C heated line
- Longer heated sampling line available
- Heated probe with choice of materials & lengths to suit application

To be used with heated analyzers such as MIR FT, MIR 9000H, Graphite 52M et Topaze 32M

#### LCPD BOX

#### Heated Sampling System

The LCPD BOX is a full extractive sampling probe assembly which extracts the sample gas through a probe & heated filter to remove particulates.

- Stainless steel probe tube with optional reusable primary filter
- Corrosion resistant enclosure
- Temperature regulated heated block, containing zero-air / span gas connection & heated line connectors
- Check valve eliminates dead volume
- Large volume, quick-pulse blow-back
- Heated filter prevents condensation

To be used with heated analyzers, or with unheated analyzers such as MIR 9000, MIR-IS, by adding a cooling dryer

#### DIL-1 / MS-1

#### The Dilution System

Ideal for mid-high to high concentrations, also for sampling locations in hazardous areas (ATEX).

- Selectable sonic orifices allowing different dilution ratios (from 12:1 to 350:1)
- $\,\cdot\,$  Sample transfer up to 150 m (diluted / clean & dry sample) by non-heated sampling line

DI

- Fluid control unit for 1 to 4 Dilution probes
- Span gas injection at the sampling point
- Automatic back-flush function included
- Dilution probes available in different lengths & materials to suit sample conditions

To be used with low concentration analyzers (AC32e, CO12e, AF22e, HC51M) or MIR 9000

### SAMPLING PROBES

- Wide range of sampling probes available depending on process conditions (humidity, temperature, dust concentration, stack diameter, etc.)
- Probes for SEC<sup>™</sup> & HOFI<sup>™</sup> boxes are available with the DTP Option (Temperature, flow rate and pressure measurement)



All our gas sampling systems can be used with dry or heated **MVS multiplexing solutions** (2 to 4 channels)





# ONE STOP FOR COMPLETE ENVIRONMENTAL COMPLIANCE

61-

TRAFFIC

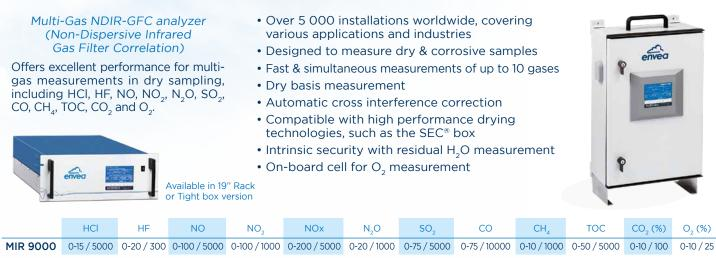
eñvea

0)

6,

# **EXTRACTIVE ANALYZERS**

#### **MIR 9000**



Lowest / Highest available ranges (others available upon request), expressed in mg/m<sup>3</sup> (or % when indicated)

#### **MIR 9000H**

Heated Multi-Gas NDIR-GFC analyzer (Non-Dispersive Infrared Gas Filter Correlation)

Perfect multi-gas analyzer for the measurement in hot & wet sampling of: HCl, HF,  $NH_3$ , NO,  $NO_2$ ,  $N_2O$ ,  $SO_2$ , CO,  $H_2O$ ,  $CO_2$ ,  $O_2$  and  $H_2O$ .

- Temperature maintained at 180°C from the sampling point to the measurement cell for no sample loss or composition changes
- Can be used to measure raw & purified flue gas for desulfurization / denitrification process control
- Designed to measure wet and corrosive samples
- Perfect analyzer for ammonia slip detection
- Robust design with a stainless steel tight box enclosure to withstand industrial environments
- No nitrogen required for calibration can use clean & dry compressed air



	HCI	HF	NO	NO <sub>2</sub>	NOx	SO <sub>2</sub>	СО	NH <sub>3</sub>	H <sub>2</sub> O (%)	CO <sub>2</sub> (%)	O <sub>2</sub> (%)
MIR 9000H	0-100 / 5000	0-40 / 300	0-200 / 5000	0-200 / 5000	0-200 / 5000	0-500 / 5000	0-75 / 10000	0-15 / 500	0-30 / 40	0-10 / 100	0-10 / 25
Lowest / Highest available ranges (others available upon request), expressed in mg/m <sup>3</sup> (or % when indicated)											

MIR 9000 CLD

Multi-Gas IR-GFC analyzer (Infrared Gas Filter Correlation) - CLD option (Chemiluminescence Detector)

Standard Reference CLD method for low & ultra low NOx measurement, IR-GFC for CO,  $CO_2$ ,  $SO_2$ ,  $N_2O$ , HF, HCl, TOC and  $O_2$  in a single analyzer.



#### • Designed to measure dry and corrosive samples

- Fast and simultaneous measurements of up to 10 gases
- Automatic CO<sub>2</sub> interference correction
- Intrinsic security with on-board residual H<sub>2</sub>O measurements

#### MIR 9000 CLD - RACK

#### Chemiluminescence Multi-Gas Analyzer

MIR 9000 CLD-RACK uses the Chemiluminescence Detection technique CLD for low and ultra-low NOx monitoring.



- Incorporates optionally up to 3 monitoring technologies: CLD for low level NOx measurements, on-board cell for O<sub>2</sub> measurement & additional module for quenching corrections for CO<sub>2</sub> measures
- Compatible with various drying technologies such as a SEC sampling system or the high performance gas cooler

	Lo	west QAL	1 certified	d range fo	r NOx/NO	& NO <sub>2</sub> of 1	the CEMS	market: 20	) mg/Nm	3		
	HCI	HF	NO	NO <sub>2</sub>	NOx	N <sub>2</sub> O	SO <sub>2</sub>	СО	$CH_4$	тос	CO <sub>2</sub> (%)	O <sub>2</sub> (%)
MIR 9000 CLD	0-15 / 5000	0-25/300	0-20/2000	0-20/2000	0-20/2000	0-20/1000	0-75 / 5000	0-75 / 10000	0-10 / 1000	0-50/5000	0-10/100	0-10 / 25
MIR 9000 CLD RACK			0-20/2000	0-20/2000	0-20/2000						0-20	0-10 / 25

#### MIR FT

#### Heated Fourier Transform Infrared Multi-Gas Analyzer

Based on the FTIR technology for simultaneous measurement of: HCl, HF, NH<sub>3</sub>, NO, NO<sub>2</sub>, N<sub>2</sub>O, SO<sub>2</sub>, CO, CH<sub>4</sub>, TOC, H<sub>2</sub>O, CO<sub>2</sub>, O<sub>2</sub>...

Fast and simultaneous measurements of up to 50 parameters, to be selected according to the application

- Heated sampling system and measurement cell (with HOFI sampling system) with temperature maintained at 180°C - ensuring no sample loss or composition change
- Ideal for measuring trace concentrations in wet, corrosive gas streams
- Suited for hot wet measurements of soluble gases such as HCl, HF, NH<sub>3</sub>, etc.
- All in one system including industrial PC & software for on-board data acquisition and processing

	A REAL PROPERTY AND A REAL PROPERTY AND
Il (with ntained at on changes et,	
HIF	

	HCI	HF	NO	NO <sub>2</sub>	NOx	N <sub>2</sub> O	SO <sub>2</sub>	СО	$CH_4$	TOC	$\rm NH_3$	H <sub>2</sub> O (%)	CO <sub>2</sub> (%)	O <sub>2</sub> (%)
MIR FT	0-15 / 500	0-3 / 100	0-200 / 2000	0-200 / 2000	0-200 / 2000	0-100 / 500	0-75 / 20000	0-75 / 10000	0-15 / 1000	0-50 / 1000	0-15 / 500	0-30 / 40	0-10 / 30	0-10 / 25

Lowest / Highest available ranges (others available upon request), expressed in mg/m3 (or % when indicated)

#### LAS 300 RK

Extractive Tunable Diode Laser Absorption Spectroscopy Analyzer High precision measurements of selective compounds such as: HF, HCl,  $NH_3$ ,  $O_2$ , NO, CO and  $H_2O$ . Other gases available upon request

- Uses rapid laser tuning and direct absorption spectroscopy in order to achieve very low detection
- Measurements performed at reduced pressure allowing specific measurements even in the presence of complex background gas mixtures
- Very robust low-volume multi-pass cell. Path-length unaffected by mirror reflectivity
- Hot / wet extractive, no sample drying or complex conditioning required, thus reducing ownership cost
- Free from cross-species interference

	HCI	HF	NH <sub>3</sub>	O <sub>2</sub> (%)
LAS 300 RK	0-10/500	0-5	0-15	0-30

Lowest / Highest available ranges (others available upon request) expressed in ppm (or % when indicated)

#### **TOPAZE 32M**

#### Heated Chemiluminescence (CLD) Nitrogen Oxides Analyzer

Single reaction chamber version for the monitoring of NO or NOx, or dual chamber for NO, NOx and NO<sub>2</sub> measurements

 Heated analyzer (temperature controlled up to 180°C), measuring chamber under vacuum

Designed to measure wet & corrosive samples

• Automatic CO<sub>2</sub> and H<sub>2</sub>O quenching correction

minimizing the quenching effect



#### **GRAPHITE 52M**

Heated Flame Ionization Detection (FID) Analyzer

One of the sole QAL 1 certified FID analyzers on the market, also available in a transportable version. Exists in 2 versions for the measurement of: THC or simultaneous THC, nmHC &  $CH_4$ 



- All elements in contact with the sample from its extraction to the analysis are heated
- Adapted for checking the efficiency of a treatment process (upstream / downstream)
- Integrated zero air generator with catalyzer



We recommend the use of our unique temperature regulated heated line with
stainless steel 2µm built-in sample filter and span gas injection function

	NOx	NO	$NO_2$ (option)		CH <sub>4</sub>	тос
TOPAZE 32M	0-10 / 10000	0-10 / 10000	0-10 / 10000	GRAPHITE 52M	0-10 / 10000	0-10 / 1000

Lowest / Highest available ranges (others available upon request), expressed in mg/m<sup>3</sup>

# **DILUTION BASED CEMS**

Low-concentration "ambient air" analyzers, with innovative design & eco-friendly. The e-Series are known for:

- Sustainable eco-design (with no use of heavy metals)
- Low carbon footprint
- Over 95% of analyzer's can be recycled
- Ultra low power consumption
- Common electronic boards: optimized spare parts stock
- Economic, easy & reduced maintenance
- Interactivity: connected instruments
- Step-by-step service assistant inside
- Long lifetime, excellent accuracy
- Color touchscreen display





The no-screen version of the analyzer avoids the pollution related to the screen manufacturing and recycling cycle: The analyzer display is on your mobile device.

#### AF22e

#### UV Fluorescence Sulfur Dioxide Analyzer

Uses UV radiation to measure  $SO_2$ , with excellent performance, for a range from 0.4 ppb to 10 ppm

 Option: module for H<sub>2</sub>S/TRS monitoring (max 1 ppm), configuration for TRS measurements in CO<sub>2</sub> matrix

#### CO12e

#### IR-GFC Carbon Monoxide Analyzer

IR-GFC analyzer designed for high sensitivity monitoring of low CO concentrations in the range of 40 ppb to 300 ppm

Option: CO<sub>2</sub> measuring module (max 2000 ppm)

#### AC32e

NO

#### Chemiluminescence Nitrogen Oxides Analyzer

CLD based analyzer offering superior metrological performances for NO,  $NO_2$  and NOx measurements in the range 0-1 ppm or 0-10 ppm

NO

AC32e 0-150/3000 0-200/4000 0-200/4000

NOx

	SO <sub>2</sub>	$H_2S$	TRS
AF22e	0-300 / 6000	0 - 150	0 - 150

Lowest / Highest available ranges based on 100/200 Dilution Rate (others ranges & dilution rates available upon request), expressed in mg/m<sup>3</sup>

CO12e 0-300 / 6000

CO

0 - 20%

#### HC51M

Hydrocarbons / Total VOC FID Analyzer Uses the principle of flame ionization detection to measure the concentration of hydrocarbons



- Available in 2 versions for the simultaneous & continuous measurements of:
- THC (Total Hydrocarbons)
- THC / CH<sub>4</sub> / nmHC (Total Hydrocarbons, methane & non-methane hydrocarbons)
- Real time calibration graph
- Full remote emulation of the analyzer
- User programmable ranges & average times

	$CH_4$	THC	nmHC
HC51M	0-150 / 3500	0-400 / 4000	0-400 / 4000



Selected gas analyzers receive diluted sample from in-stack dilution probe DIL-1 / MS-1

Lowest / Highest available ranges based on 100/200 Dilution Rate (others ranges & dilution rates available upon request), expressed in mg/m<sup>3</sup>

# FOCUS ON MERCURY MONITORING

Mercury Instruments GmbH, a leading innovator for mercury analysis, has recently joined the group **ENVEA**. This latest addition strengthens the group's expertise in the field, which will become crucial in the coming years: measurement requirements for mercury emitting industries upon the Minamata convention, two European directives for thermal power plants & incinerators...



With more than 20 years of experience as a bespoke solutions provider in various applications, Mercury Instruments has distinguished itself by developing the first mercury emissions monitoring system using the dry thermocatalytical method. It is now possible to avoid the use of chemical reagents and thus optimize operating costs and measurement availability.

With its ambitious research program, the company today has the widest range of mercury measurement systems worldwide, for the most diverse applications:

- Process control
- Ambient air
- Health security
- Continuous monitoring of flue gas emissions (CEMS)
- Gas Industry
- Food & medical analysis
- Research...



Whether it is to detect mercury traces in flue gas, natural gas, liquids, ambient air or even laboratory samples, we offer the most appropriate solution for your application, in compliance with national European and American safety standards and regulations.

# **CONTINUOUS MERCURY EMISSIONS MONITORING**

Mercury Instruments has developed the SM line specifically for total mercury emission monitoring applications in order to measure very low levels of mercury in flue gases within complex matrices (SO<sub>2</sub>, NOx, HCl...) with high accuracy and reliability.

#### **SM RANGE**



- Detector: Cold Vapor Atom Absorption Spectrometry (CVAAS) with GoldTrap
- Dry thermocatalytic method: **no need for reagents**, water refills or solid reagent cartridge replacements
- Continuous measurement of total Hg (elementary, ionic & organic) or each Hg type individually (optional)
- Sample dilution directly at the sampling point, allowing large measuring range and the elimination of interferences from matrix gases
- Sampling system composed of the probe, the dilution unit and the low temperature catalytic converter is entirely heated to avoid mercury adsorption
- Sampling unit directly on stack: maintenance-free and no transport of ionic Hg
- Sampling line length up to 100 m (300 ft)
- No liquid waste or condensate generated
- Extremely high precision measurement
- Automatic back-flush function
- Fast response time
- Option to install elemental Hg calibration gas generator, NIST traceable, inside analyzer cabinet
- Very low maintenance (service interval:  $\geq$  3 months) can be automated

#### Main applications :

- Coal fired power plants (before & after mercury absorbers)
- Cement kilns
- Sulfuric acid producing foundries
- Incineration plants (industrial, domestic, medical waste, sewage sludge...)
- Thermal treatment of contaminated soils, hazardous waste...
- Metallurgical facilities with potential Hg emissions...

#### Also available in a transportable version!

## SM-4 MOBILE

Easy to transport, assemble & dismount. Ideal for the determination of total vapor phase Hg emissions at varying measuring points & sites (especially for the control of Hg reduction systems efficiency)



#### **OPTIONS:**

- Automatic calibration for elementary & ionic Hg
- Automatic & programmable QAL 3, according to the standard EN 14181
- Total mercury measurement



 SM-3
 0-30 / 500 (option 0-1000)

 SM-4
 0-10 / 500 (option 0-1000)

Lowest / Highest available ranges, expressed in µg/m<sup>3</sup> (others available upon request)

# **IN-SITU ANALYZERS**

#### **MIR IS**

#### Close-coupled Multi-Gas Infrared Gas Filter Correlation Analyzer

A complete "all in one compact" system, for multi-gas measurements, based on the field-proven MIR 9000 analyzer and on-board SEC sampling system.

- Fast & simultaneous measurement of up to 10 gases among: HCl, NO, NO<sub>2</sub> (NOx), SO<sub>2</sub>, CO, CO<sub>2</sub>, HC, CH<sub>4</sub> (TOC), HF, N<sub>2</sub>O, O<sub>2</sub>, at the sampling location
- Robust analyzer with a stainless steel enclosure
- Designed for measuring wet & corrosive samples
- Integrated sample drying & system conditioning no sample line necessary
- Ease of installation (single stack entry, on-stack or close-coupled) for reduced costs
- Flow, Temperature & Pressure parameters (optional)



	HCI	HF	NO	NO <sub>2</sub>	NOx	N <sub>2</sub> O	SO <sub>2</sub>	CO	CH <sub>4</sub>	TOC	CO <sub>2</sub> (%)	O <sub>2</sub> (%)
MIR IS	0-15 / 5000	0-20 / 300	0-100 / 5000	0-100 / 1000	0-200 / 5000	0-20 / 1000	0-75 / 5000	0-75 / 10000	0-10 / 1000	0-50 / 5000	0-10 / 100	0-10 / 25

Lowest / Highest available ranges (others available upon request), expressed in mg/m<sup>3</sup> (or % when indicated)

#### LAS 300 XD

Cross-Duct Tunable Diode Laser Absorption Spectrometry Analyzer

Tunable diode laser absorption spectroscopy (TDLAS) is ideal for a selective measurement of some gas components such as NH<sub>3</sub>, HCl, HF or even O<sub>2</sub>, especially when conditions are too rough for standard O, Zirconia In-Situ analyzers.

- Suitable for harsh environment; sensor unaffected by contaminants (no corrosion)
- Absence of extractive conditioning: eliminates errors related to sample handling
- Absolute measurements: no drift, no calibration, linear response
- Very low maintenance, low cost of ownership
- In-situ & non-invasive (optical technique)
- Interference free gas measurements
- Large dynamic range



	NH <sub>3</sub> & H <sub>2</sub> O	HCI & H <sub>2</sub> O	HF	O <sub>2</sub>	СО
LAS 300 XD	0-15 / 500 & 0-50%	0-10 / 3000 & 0-50%	0-100	0-10% / 100%	Low: 0-500 High: 0-100%

Lowest / Highest available ranges expressed in ppm (or % when indicated) Ranges indicated vary with installation conditions (indicated ranges for 1 m path-line at standard temperature and pressure conditions)



# **FLOW METERS**

#### **STACKFLOW 100**

#### Micro-Venturi technology

The STACKFLOW 100 is a compact Micro-Venturi flow meter for Velocity, Temperature and Pressure (VTP) measurements

- Can be used for stack diameters >300mm
- Fouling without effect on the measurement: no need for back-blowing
- Optional inbuilt gas sampling port for CEMS integration
- Different probe lengths for improved sample representativity & to fit the application
- Standalone sensor or combined with single/multi-channel controllers for enhanced user interface, cost-effective & ease of integration
- Handles stack temperatures up to 400°C



A probe made up of a micro-venturi tube and temperature sensor. A measuring unit holding static and differential gas pressure sensors.

#### **STACKFLOW 200**



#### Averaging Pitot technology

The STACKFLOW 200 uses the well established Averaging Pitot technology to provide continuous flue gas VTP measurement to meet regulatory requirements

- Fitted on single point installation, making on-site work easier for setup & maintenance
- Automatic inlet cleaning cycle for reduced maintenance
- Optional inbuilt gas sampling port allows cost-effective CEMS integration on a single sampling point
- Integrated flange for enhanced stack connection compatibility and reduced installation time & costs
- Standalone sensor or combined with single/multi-channel controllers for enhanced user interface
- Optional high-pressure back-purge system for challenging applications



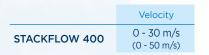
Probe available in different lengths (0.5 m, 1 m and 1.5 m)

#### **STACKFLOW 400**

#### Ultrasonic Flow technology

The STACKFLOW 400 is an advanced flue gas flow measurement system for continuous monitoring of industrial sources.

- Unique extended measurement path (400mm) permits accurate & increased representative measurements
- Facilitates stack velocity, volumetric flow, temperature and pollutant mass release calculations when linked to gas & dust
- Robust flow measurement for industrial applications
- Angled probe version to fit existing perpendicular ports
- Built-in automatic span self-checks for regulatory compliance (QAL 3)





Sensor available in 2 different forms (straight or angled) for both horizontal & vertical stacks to adapt to your needs



# PARTICULATE MONITORS

#### **QAL 181 QAL 182 WS** Forward ProScatter™ Forward ProScatter™ technology technology Suitable for measuring low and Gas particulate analyzer for high particulate concentration emissions from wet scrubbers, levels after both bag-filter especially suitable for and electrostatic precipitator applications after wet FGD (flue arrestment plant. gas desulfurization) as found on coal fired power stations. • Forward scatter technology provides improved measurement due to reduced cross-sensitivity in particle type & size Higher durability with composite material • Robust & rugged for challenging temperature stack • Highly sensitive (<0.1 mg/m<sup>3</sup>) particulate concentrations conditions (optional to 500°C) and ex-hazardous zones in wet flue conditions • System self-checks with logging of Zero & Span check Forward Scatter measurement technique with data for QAL 3 reporting, manual audit functionality automatic zero logging & span self-checks (QAL 3) • Isokinetic sampling with automatic adjustment (option) PM PM QAL 181 0-15 / 100 mg/m<sup>3</sup> QAL 182 WS 0-15 / 100 mg/m<sup>3</sup> **STACK 710**

LED Opacity Measurement Technique The STACK 710 is a cross stack Continuous Opacity Monitoring System (COMS).

- Light extinction used to determine optical density & emission concentrations
- "No moving parts" optical system offering reliability & proven low level measurement capability beyond most standard opacity monitors.
- For dry applications with flue gas temperature max at 600°C
- The transceiver houses the optical and electro-optic components.
  - Flood LED used for highest levels of accuracy & stability
    A homogeneous pulsed LED source
- Automatic in-situ zero & span check

 Opacity (%)
 PM

 STACK 710
 0-10 / 0-100
 0-15 mg/m³

**QAL 991** 

### ElectroDynamic<sup>™</sup> Probe Electrification technology

The QAL 991 is ideally suited to low emission monitoring with high quality with its patented technology.



- Suitable for bag-filter applications with ELV of 10 mg/m<sup>3</sup> (Incineration) & 30 mg/m<sup>3</sup> (Co-incineration)
- Upgradeable to include control for up to 16 sensors plus additional 16 calculated channels (e.g. Mass)
- Advanced sensor design includes zero, span & unique contamination checks (QAL 3)
- Rugged operation and advanced diagnostics capability for managing the operation of bag-filter arrestment plant

QAL 991

#### QAL 260 / QAL 360

#### Backward ProScatter™ technology

A non-intrusive particulate monitor series used for dust concentration measurements in combustion, incineration and other industrial stacks (Power, Cement & Metal Smelting Processes).





Audit Unit and Attenuator (Optional)

- With single side stack installation, it can be used at low or high dust levels
- Automatic Functionality check: fully interrogates
   optical systems
- Designed to operate in non-condensing stack environments and to overcome acid & dew point issues
- Laser Backscattering technology (light backscattering); detection limit <1 mg/m<sup>3</sup>

	PM
QAL 260	0 - 15 mg/m <sup>3</sup>
QAL 360	0 - 7.5 mg/m <sup>3</sup>

PM

0 - 7.5 mg/m<sup>3</sup>

# MERCURY, DIOXINS, FURANS & BIOGENIC CO, SAMPLERS



#### AMESA-D<sup>®</sup>

#### **Dioxins & Furans**

The AMESA-D utilizes the water cooled probe method with Isokinetic sampling system coupled with XAD-II adsorbent cartridge for Long-term sampling of dioxins (PCDD), furans (PCDF) and other persistent organic contaminant (POPs).

- Isokinetic sampling by a built-in Pitot tube on the sampling probe
- Automatic continuous sampling from 4 hours to 6 weeks (programmable)
- Adsorption on exclusive XAD-II cartridge
- Dioxins of all 3 phases (gaseous, solid and liquid bounded) are collected in one cartridge
- High efficient dust filter
- Fully automated and sampling operating conditions storage
- Cooled probe composed of different materials and lengths to fit the application

I-TEQ (TÜV) 0 - 0.5 ng/m<sup>3</sup>



Control unit

#### **AMESA-B<sup>®</sup>**

#### Continuous monitoring of Biogenic CO<sub>2</sub> emissions

The AMESA-B uses a  $CO_2$  sampling method on an adsorber cartridge filled with Ascarite or soda lime, to determine the biogenic fraction of  $CO_2$  emissions.

Biogenic or carbon-neutral stack CO<sub>2</sub> gas can be deductible from any company's greenhouse gas inventory which is required for reporting under various regulations.

- Sampling period between several hours and 1 month
- Allows to determine the ratio of biogenic and fossil-derived CO<sub>2</sub> by C<sup>14</sup> dating measurement

Applicable to waste-to-energy, electricity generation, coal co-firing, steel, cement and lime processes to quantify their biogenic  $CO_2$  emissions as  $CO_2$  neutral, for regulatory compliance:

- Cost savings for operator
- $CO_2$  emission trading
- Helps governments demonstrate green energy policy

AMESA-B

pMC (percent Modern Carbon)

0 - 100 %



## AMESA-M<sup>®</sup>


AMESA-D

#### Mercury Sorbent Trap System

The AMESA-M's independent stand-alone design is based on experience gained with the AMESA-D dioxin sampler. It uses similar technology with a smaller, simplified design that is more cost-effective for Mercury Monitoring.

- Sorbent Trap Monitoring System (STMS according to US-Environmental Protection Agency (EPA) performance standard 12B
- Extracts a part of the flue-gas through a heated sampling probe
- Sampling of mercury on paired sorbent traps (for QA purposes, as required by regulations)
- Fully automatic sampling between 30 minutes and 4 weeks
- Storage of operating data protocol
- The AMESA-M system has a fully functional HMI at the probe.
- All system parts are installed in an IP54 enclosure (wall-mounted / cabinet version)

Available in 2 formats



# **ACQUISITION & REGULATORY REPORTING**

#### **WEX**<sup>T</sup>

#### MCERTS CERTIFIED SOFTWARE FOR ACQUISITION & REPORTING

Data acquisition is vital to the functionality of a Continuous Emissions Monitoring System (CEMS). As well as providing real time reports and data handling, the purpose of data acquisition and reporting software is to provide adherence to legislative compliance. It also ensures that the CEMS equipment is running at its fullest capabilities, eliminating the risk of excess emissions.

WEX<sup>™</sup> collects and processes environmental data for display, management and reporting purposes and has been designed to meet the requirements of EN14181 and MCERTs certified Environmental Data Management Software requirements for Environmental and Continuous Emissions Monitoring reporting systems.



#### Compliant with international guidelines and standards:

- EN 14181 (QAL 1, QAL 2, QAL 3)
- Industrial Emission Directive (IED) n° 2010/75/EU
- Large Combustion Plant Directive (LCPD) n° 2001/80/EC
- Waste Incineration Directive (WID) n° 2000/76/CE
- ISO 8258 (Shewart)
- NFX06-031-3 (EWMA)
- NFX06-031-4 (CUSUM)
- US EPA
- ...



Adjustable to any plant size and managing various data sources: emission, imission, meteorological, water & process, WEX™ is designed to be highly reliable and suitable for your regulatory compliance.

### DATA ACQUISITION

WEX<sup>™</sup> acquires data in real-time, from **multiple sources**, over 250 protocols of communication including MODBUS, OPC... Data can be stored (raw & validated) for over 10 years.

The software **calculates** (scaling, correction, linearization, normalization) and aggregates the resulting data over different time periods.


DSC connection is available for communication with all equipment (MODBUS, OPC...).

### BACK-UP SYSTEM

An **automatic & permanent back-up** of the software system is available on a separate CPU (optional). In case of failure on the main system, it automatically switches to the backup, providing the exact same possibilities for acquisition & processing with **no data loss**.

### **EXCESS EMISSION CONTROLS**

**Real-time monitoring** of parameters, overruns & calculated means. **Emission Limit Value (ELV)** exceedance detection included, as well as **trend monitoring** for early warning alerts. Management of various ELVs.



### **REPORT MANAGEMENT**

Automatic reports output in compliance with local authorities requirements with data exportation in various formats (Excel, PDF, HTML, CSV...). Laboratory data can also be imported into the software.

### SUPERVISION

Follow-up & control of all measuring devices (data acquisition systems and communication systems) with **multiwindow representation** for data display (raw, means, trends, graphs...), realtime graphic follow-ups, interactive set-up, calibration & automatic results monitoring, remote testing of interfaces, etc...

Alerts are given on various events (defaults, alarms, maintenance...).

### DATA TRACEABILITY

Each data is controlled and a qualification code is given to each data according to the conditions of measurement. There is **total traceability** of data & actions (no loss of raw, validated, invalidated and corrected data).

All data is stored before & after correction and validation.



### DATA CONTROL & QUALITY ASSURANCE

The software provides the **audit of compliance** of all CEMS installations and the management of the **QAL 2 calibration function**. It automatically/manually generates **QA reports**. It also automatically brands invalid data (outside validity range).

In compliance with the **EN 14181 requirements**,  $WEX^{\text{TM}}$  includes control charts and other SPC (statistical process control) techniques. An automatic/manual **QAL 3** is available.

The software assigns a **quality code** to raw and average data (maintenance, calibration, drift, alerts, failure...) along with **automatic analysis** & **result monitoring**.



Our expertise allows us to deploy our solutions while your process is running, and without interfering with production.

# A LEADING PROVIDER OF ONLINE MONITORING SOLUTIONS FOR THE ENVIRONMENT...



## EMISSIONS MONITORING <-

Continuous emissions monitoring systems (gas, flow and particulates, dioxins & mercury samplers) for regulatory compliance: power and cement plants, chemical and fertilizers industry, waste incinerators...

## REGULATORY REPORTING <--</p>

Data acquisition, data management

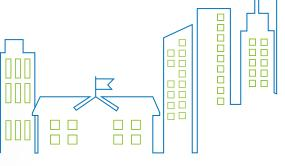
- Data acquisition and management of emissions, air quality, meteorological, water and process parameters
- Software for data processing, event warnings, reports, broadcasting...

## ENVIRONMENTAL IMPACT SURVEILLANCE

Ambient air quality monitoring networks of multi-parameter stations and mobile laboratories using a variety of instruments

- Certified gas & particulate monitors
- Approved particulate monitors
- Real-time, sensor-based air quality micro-stations
  - Environmental impact surveys
  - Fugitive emission detection
  - Fence-line surveillance
  - Leak detection
  - Odor monitoring





# ...AND FOR YOUR INDUSTRIAL PROCESSES

Continuous monitoring instruments for bag-house filter performance control, bag leak detectors, flue gas & solid flow moisture monitoring, level detection, reagent injection control, etc. allowing the optimization of your processes: raw material & energy savings, reduction of environmental impacts...



# **CUSTOMER SUPPORT & SERVICES**

With the global focus on emissions, the Group helps its clients quickly achieve **environmental compliance** in the most **cost-effective** manner. We perform conceptual studies to full engineering, procurement, construction and commissioning of **turnkey systems** for continuous emissions monitoring services.

Since inaccurate measurements, poor performance and non-compliance can be very costly in regards to environmental responsibilities, our clients trust us to deliver the necessary solutions that improve their **plant performances** and ensure compliance with **clean air regulations** worldwide.





In this highly technical domain, the group offers its customers and partners industry leading expertise through a comprehensive range of technical services, training packages and a **"knowledge transfer"** approach. The aim is to advise and support, both customers and partners, in meeting the specific monitoring challenges they face (from initial consultation & product selection through life-cycle support & tailored maintenance programs).

Our **Technical Support Team** brings experience from a wide range of applications and industrial sectors, ensuring that systems are set-up, operated and maintained to maximize functionality for their intended purpose.

### **CUSTOMER SERVICE**

A range of **service & maintenance contracts** cover customer support, preventive maintenance, equipment calibration, system optimization and training.

These contracts provide a structured schedule of services over an extended period of time, allowing you to have the certainty that our technicians intervene timely in order to minimize downtime and process intervention.

Our **maintenance contracts** entitle you to **discounts** on the purchase of replacement parts and consumables.

## **TECHNICAL SUPPORT**

Our **Training programs** are customized and will specifically adhere to your **company's particular needs**, whether you require instruction for an individual or a group.

Training options are designed to be conducted in a classroom, on site or in factory settings. Do not hesitate to contact us in order to discuss your personalized solution.

Our setup packages are designed to ensure that your operators obtain **maximum benefits** and functionality from your systems starting day one.

Our experience includes thousands of environmental compliance projects around the world.

# **PRODUCT OVERVIEW**

Gases	HCI	HF	NO	NO <sub>2</sub>	N <sub>2</sub> O	NOx	SO <sub>2</sub>	со	CH₄	тос	NH <sub>3</sub>	H <sub>2</sub> O (%)	CO <sub>2</sub> (%)	O <sub>2</sub> (%)
MIR 9000	0-15 / 5000	0-20 / 300	0-100 / 5000	0-100 / 1000	0-20 / 1000	0-200 / 5000	0-75 / 5000	0-75 / 10000	0-10 / 1000	0-50 / 5000			0-10 / 100	0-10 / 25
MIR 9000CLD	0-15 / 5000	0-25 / 300	0-20 / 2000	0-20 / 2000	0-20 / 2000	0-20 / 2000	0-75 / 5000	0-75 / 10000	0-10 / 1000	0-50 / 5000			0-10 / 100	0-10 / 25
MIR 9000CLD RACK			0-20 / 2000	0-20 / 1000		0-20 / 2000							0-20	0-10 / 25
MIR 9000H	0-100 / 5000	0-40 / 300	0-200 / 5000	0-200 / 5000		0-200 / 5000	0-500 / 5000	0-75 / 10000			0-15 / 500	0-30 / 40	0-10 / 100	0-10 / 25
LAS 300 RK (ppm)	0-10 / 500	0-5									0-15			0-30
MIR FT	0-15 / 500	0-3 / 100	0-200 / 2000	0-200 / 2000	0-100 / 500	0-200 / 2000	0-75 / 20000	0-75 / 10000	0-15 / 1000	0-50 / 1000	0-15 / 500	0-30 / 40	0-10 / 30	0-10 / 25
TOPAZE 32M			0-10 / 10000	0-10 / 10000		0-10 / 10000								
GRAPHITE 52M									0-10 / 10000	0-10 / 10000				
LAS 300 XD (ppm)	0-10 / 3000 (H <sub>2</sub> 0: 0-50%)	0-100						Low: 0-500 High: 0-100%			0-15 / 500 (H <sub>2</sub> 0 0-50%)			0-10 / 100
MIR IS	0-15 / 5000	0-20 / 300	0-100 / 5000	0-100 / 1000	0-20 / 1000	0-200 / 5000	0-75 / 5000	0-75 / 10000	0-10 / 1000	0-50 / 5000			0-10 / 100	0-10 / 25
AC32e (*)			0-150 / 3000	0-200 / 4000		0-200 / 4000								
CO12e (*)								0-300 / 6000					0-20	
AF22e (*)							0-300 / 6000						H <sub>2</sub> S / TRS 0-150	
HC51M (*)									0-150 / 3500	0-400 / 4000			<b>nmHC</b> 0-400 / 4000	

Lowest / Highest available ranges expressed in mg/m<sup>3</sup> (may vary with your site conditions to be indicated on the Site Survey Form) (\*) Min/Max based on 100/200 Dilution Rate (other ranges & dilution rates available upon request)

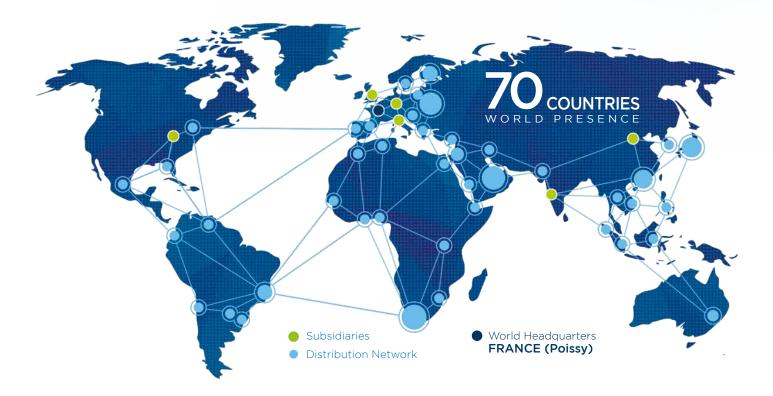
- Cold/Dry Extraction - Hot/Wet Extraction - In-Situ - Dilution Extraction

Particulates	T<250°C	T<500°C	Velocity (m/s)	Water Droplets	Hazard Zone	Bag Filter	Cartridge Filter	ESP	WESP	FGD	SCR
QAL 181	•	(Optional)	Not Applicable	-	•	•	•	•	-	-	•
QAL 182 WS	•	-	Up to 30	40% Volume	-	•	•	•	•	٠	•
STACK 710	•	•	Not Applicable	-	-	•	-	•	-	-	•
QAL 991	•	•	> 8	-	•	•	•	-	-	-	•
QAL 260	•	•	Not Applicable	-	-	•	•	•	-	-	•
QAL 360	•	•	Not Applicable	-	-	•	•	•	-	-	•
Flow											
STACKFLOW 400	● (≤ 200°C)	-	0 - 30 (0 - 50)	•	-	•	•	•	-	-	•
STACKFLOW 200	•	•	2 - 30 (2 - 50)	•	-	•	•	•	-	-	•
STACKFLOW 100	•	•	5 - 30	•	-	•	•	•	-	-	•

As part of our policy of continuous improvement of our products, we reserve the right to modify specifications without prior notice.

# A STRONG GLOBAL PRESENCE

Faithful to the principles on which it was founded – innovation & quality, social responsibility & shared values – the **ENVEA** group is committed to providing you with solutions and assistance at the highest standards in order to comply with applicable regulations; as well as the optimization of industrial processes for an improved efficiency, significant savings of raw materials & energy, the reduction of environmental impacts...



Our worldwide references guarantee a perfect understanding of your needs and ability to manage a vast range of applications:

More than 35 000 air quality monitors are measuring the pollution of cities worldwide: Rio de Janeiro, Istanbul, Seoul, Mecca, Delhi, Hanoi, Paris, Budapest, Abu Dhabi, Bangkok, Dakar, Beijing... Over 25 000 emission sources & processes are monitored worldwide across a broad range of industries such as: cement plants, glass manufacturing, metal factories, paper mills, engine manufacturers, waste to energy plants...

## Process - Emissions - Ambient Air monitoring solutions





